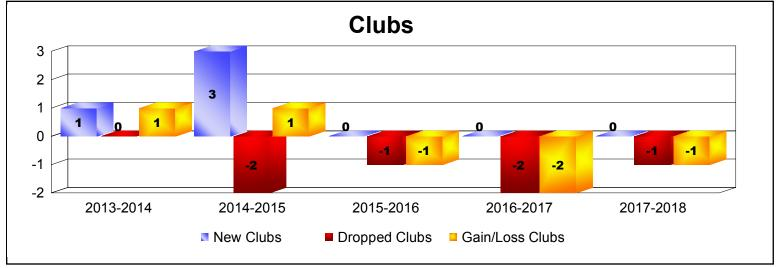
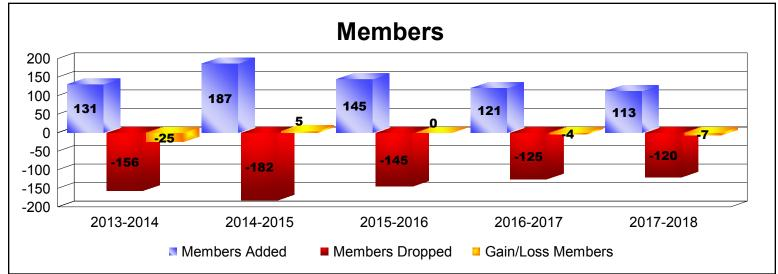
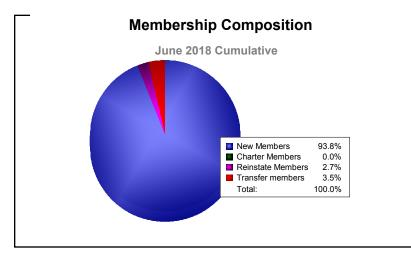
District 7 L

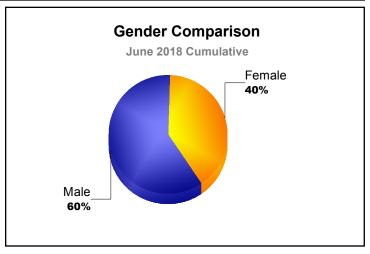
As of June 2018 Cumulative

Year	New Clubs	Dropped Clubs	Gain/ Loss Clubs	New Members	Charter Members	Reinstate Members	Transfer Members	Total Member Added	Total Members Dropped	Gain/ Loss Members
2013-2014	1	0	1	98	27	2	4	131	-156	-25
2014-2015	3	-2	1	98	74	6	9	187	-182	5
2015-2016	0	-1	-1	123	2	8	12	145	-145	0
2016-2017	0	-2	-2	104	0	6	11	121	-125	-4
2017-2018	0	-1	-1	106	0	3	4	113	-120	-7
Average	1	-1	0	106	21	5	8	139	-146	-6









MBR0065 Page 1 of 1 8/27/2018 9:26:51AM